

ORDERING INFORMATION

These evaluation kits include a populated sensor board (type PNH1M, assembled with iC-PNxxxx according to the order designation), a LED-PCB (assembled with LED iC-SD85 BLCC SD1C), a suitable code disc (see table below), an additional LED sample (iC-TL85 TO46-2L1), and a connection cable to MN1D. Please refer to Page 2 for an overview of kit parts.

Туре	Order Designation	CPR [*] / Resolution ^{**}	Code Disc
Evaluation kit	iC-PN2656 EVAL PNH1M	256 CPR / 21 bit	LSHC4S 26-256N (∅ 26.0 mm, glass)
	iC-PN2612 EVAL PNH1M	512 CPR / 22 bit	LSHC11S 26-512N (Ø 26.0 mm, glass)
	iC-PN2624 EVAL PNH1M	1024 CPR / 23 bit	LSHC1S 26-1024N (∅ 26.0 mm, glass)
		*) cycles per revolution **) interpolated by iC-MN	

BOARD PNH1M

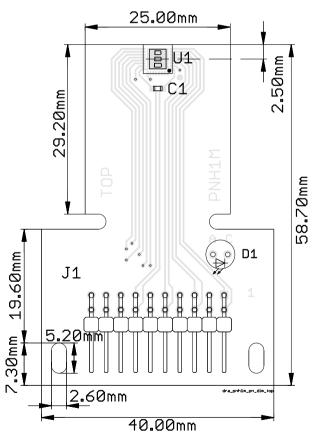


Figure 1: Sensor board PNH1M (top view)

PLUG CONFIGURATION

- J1 Signal output connector (pinout suits connector J5 of iC-MN EVAL MN1D)
- D1 LED connector (anode / cathode)

ASSEMBLED COMPONENTS

- U1 iC-PNxxxx
- C1 Capacitor 100 nF
- J1 2x10-pin connector male
- D1 1x2-pin connector female



Rev A1, Page 2/5

OVERVIEW OF KIT ITEMS



Figure 2: Scope of delivery. Top: LED PCB, LED sample, and connection cable. Bottom: sensor board and code disc (hub not included).

RELATED PRODUCTS AND DOCUMENTATION

- iC-PN26xx Documentation → http://www.ichaus.de/PN26
- Code Disc Datasheets \rightarrow http://www.ichaus.de/PN26
- LED Datasheets
 → http://www.ichaus.de/SD85
- → http://www.ichaus.de/TL85 • iC-MN Documentation
- \rightarrow http://www.ichaus.de/MN

- iC-MN Demo Board Software (GUI) → http://www.ichaus.de/MN
- PC-USB Adapter Description

 → http://www.ichaus.de/MB4U_datasheet_en
- Tools: SinCosYzer Workstation (signal acquisition and graphical analysis)
 → http://www.ichaus.de/product/SinCosYzer2

iC-PNXXXX EVAL PNH1M EVALUATION KIT DESCRIPTION



CONNECTOR AND TERMINAL PINOUT

J1: Signal Output

2x10-pin connector - male				
PIN	Name	Function		
1	PS_S	Signal Output Sine + (Segment)		
2	NS_S	Signal Output Sine - (Segment)		
2 3	PC_S	Signal Output Cosine + (Segment)		
4	NC_S	Signal Output Cosine - (Segment)		
5	PS_M	Signal Output Sine + (Master)		
6	NS_M	Signal Output Sine - (Master)		
7	PC_M	Signal Output Cosine + (Master)		
8	NC_M	Signal Output Cosine - (Master)		
9	PS_N	Signal Output Sine + (Nonius)		
10	NS_N	Signal Output Sine - (Nonius)		
11	PC_N	Signal Output Cosine + (Nonius)		
12	NC_N	Signal Output Cosine - (Nonius)		
13	GND	Ground		
14	VCC	+4.5 5.5 V Supply Voltage		
15	LED_A	Terminal to LED Anode		
16	LED_C	Terminal to LED Cathode		
17	n. c.			
18	VREF	Reference Voltage Output		
19	n. c.			
20	n. c.			

D1: LED

1x2-pin connector - female	
----------------------------	--

PIN	Name	Function
A	LED_A	LED Anode
В	LED_C	LED Cathode

CIRCUIT SCHEMATIC

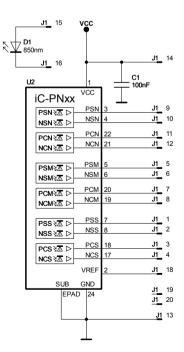


Figure 3: Circuit diagram

iC-PNXXXX EVAL PNH1M EVALUATION KIT DESCRIPTION



Rev A1, Page 4/5

APPLICATION EXAMPLES




Figure 4: Principle assembly




Figure 5: Aligned assembly, side view




Figure 6: Connection to iC-MN EVAL MN1D



Rev A1, Page 5/5

REVISION HISTORY

Rel.	Rel. Date*	Chapter	Modification	Page
A1	2015-05-22		Initial release	all

Copying - even as an excerpt - is only permitted with iC-Haus' approval in writing and precise reference to source.

iC-Haus does not warrant the accuracy, completeness or timeliness of the specification and does not assume liability for any errors or omissions in these materials.

iC-Haus products are not designed for and must not be used in connection with any applications where the failure of such products would reasonably be expected to result in significant personal injury or death (*Safety-Critical Applications*) without iC-Haus' specific written consent. Safety-Critical Applications include, without limitation, life support devices and systems. iC-Haus products are not designed nor intended for use in military or aerospace applications or environments or in automotive applications unless specifically designated for such use by iC-Haus.

iC-Haus conveys no patent, copyright, mask work right or other trade mark right to this product. iC-Haus assumes no liability for any patent and/or other trade mark rights of a third party resulting from processing or handling of the product and/or any other use of the product.

iC-Haus expressly reserves the right to change its products and/or specifications. An info letter gives details as to any amendments and additions made to the relevant current specifications on our internet website www.ichaus.com/infoletter; this letter is generated automatically and shall be sent to registered users by email.

The data specified is intended solely for the purpose of product description. No representations or warranties, either express or implied, of merchantability, fitness for a particular purpose or of any other nature are made hereunder with respect to information/specification or the products to which information refers and no guarantee with respect to compliance to the intended use is given. In particular, this also applies to the stated possible applications or areas of applications of the product.