

- Realized higher voltage than RWF series (500 to 650Vdc)
- Endurance with ripple current: 5,000 hours at 85°C
- Suitable for high voltage inverter
- RoHS compliant

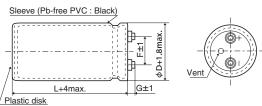


SPECIFICATIONS

Items	Characteristics						
Category Temperature Range	-25 to +85℃						
Rated Voltage Range	500 to 650V _{dc}						
Capacitance Tolerance	±20% (M)		(at 20℃, 120Hz)				
Leakage Current	I=0.02CV or 5mA, whichever is smaller. Where, I: Max. leakage current (μA), C: Nominal capacitance (μF), V: Rated voltage (V) (at 20°C after 5 minutes)						
Dissipation Factor $(\tan \delta)$	0.25 max. (at 20°C, 120Hz)						
Low Temperature Characteristics	Capacitance change $C(-25^{\circ}C)/C(+20^{\circ}C) \ge 0.6$ (at 120Hz)						
Insulation Resistance	When measured between the terminals that are connected to each other and to the mounting clamp on the insulating sleeve covering the case by using an insulation resistance meter of $500V_{oc}$, the insulation resistance shall not be less than $100M\Omega$.						
Insulation Withstanding Voltage	When a voltage of 2,000V _{ac} is applied for 1 minute between the terminals that are connected to each other and to the mounting clamp on the insulating sleeve covering the case, there shall not be electrical damage.						
Endurance	0 1	ns shall be satisfied when the capacitors the peak voltage shall not exceed the rate ≤±20% of the initial value ≤200% of the initial specified value	are restored to 20°C after subjected to DC voltage with the rated of voltage) for 5,000 hours at 85°C.				
	Leakage current	≦The initial specified value					
Shelf Life	The following specifications shall be satisfied when the capacitors are restored to 20°C after exposing them for 500 hours at 85°C without voltage applied. Before the measurement, the capacitor shall be preconditioned by applying voltage according to Item 4.1 of JIS C 5101-Capacitance change ≤±20% of the initial value						
	D.F. ($\tan \delta$) $\leq 200\%$ of the initial specified value Leakage current \leq The initial specified value						

◆DIMENSIONS (Screw-Mount) [mm]

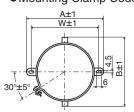
Terminal Code : LG



φ50 & φ63.5 : G=6 ϕ 76.2 & ϕ 89 : G=5 ϕ 100 : G=10

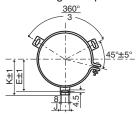
<Screw specifications>

to ϕ 89 Plus hexagon-headed screw :M5×0.8×10 Maximum screw tightening torque :3.23Nm •Mounting Clamp Code : B



			W	г
50	78.0	64.0	68.0	22.4
63.5	90.0	76.0	0.08	28.0
76.2	104.5	90.0	93.5	31.5

•Mounting Clamp Code : C



φD	E K		F	J	
50	32.5	32.5 37.0 22.4		14.0	
63.5	38.1	1 43.5 28.0		14.0	
76.2	44.5	50.0	31.5	14.0	
89	50.8	56.5	31.5	16.0	
100	56.5	63.4	41.5	18.0	

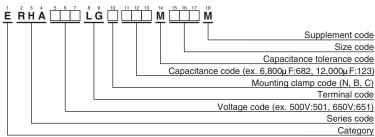
Cross-recessed head (phillips) screw: M8×1.25×16 φ100

Spring washer, Washer

Maximum screw tightening torque :6.31Nm

* The screw and the mounting clamp are separately supplied and not attached to the product.

◆PART NUMBERING SYSTEM



Please refer to "Product code guide (screw-mount terminal type)"



STANDARD RATINGS

WV (V _{dc})	Cap (µF)	Case size φD×L(mm)	tan δ	Rated ripple current (Arms/ 85°C,120Hz)	Part No.
	1,200	50×95	0.25	5.90	ERHA501LGC122MC95M
	1,500	50×115	0.25	7.20	ERHA501LGC152MCB5M
	1,800	50×130	0.25	8.30	ERHA501LGC182MCD0M
	2,200	50×150	0.25	9.80	ERHA501LGC222MCF0M
	2,700	63.5×120	0.25	11.2	ERHA501LGC272MDC0M
	3,300	63.5×140	0.25	13.3	ERHA501LGC332MDE0M
	3,900	63.5×170	0.25	15.7	ERHA501LGC392MDH0M
500	3,900	76.2×130	0.25	15.4	ERHA501LGC392MED0M
500	4,700	76.2×150	0.25	18.1	ERHA501LGC472MEF0M
	5,600	76.2×170	0.25	20.8	ERHA501LGC562MEH0M
	5,600	89×130	0.25	17.1	ERHA501LGC562MFD0M
	6,800	89×150	0.25	20.0	ERHA501LGC682MFF0M
	8,200	89×190	0.25	24.4	ERHA501LGC822MFK0M
	10,000	89×210	0.25	28.2	ERHA501LGC103MFM0M
	12,000	100×210	0.25	32.9	ERHA501LGC123MGM0M
	15,000	100×250	0.25	39.8	ERHA501LGC153MGR0M
	1,000	50×95	0.25	5.40	ERHA551LGC102MC95M
	1,200	50×110	0.25	6.30	ERHA551LGC122MCB0M
	1,500	50×130	0.25	7.60	ERHA551LGC152MCD0M
	1,800	63.5×105	0.25	8.60	ERHA551LGC182MDA5M
	2,200	63.5×120	0.25	10.1	ERHA551LGC222MDC0M
550	2,700	63.5×150	0.25	12.4	ERHA551LGC272MDF0M
550	2,700	76.2×105	0.25	11.7	ERHA551LGC272MEA5M
	3,300	63.5×170	0.25	14.5	ERHA551LGC332MDH0M
	3,300	76.2×130	0.25	14.2	ERHA551LGC332MED0M
	3,900	76.2×140	0.25	15.9	ERHA551LGC392MEE0M
	4,700	76.2×170	0.25	19.1	ERHA551LGC472MEH0M
	4,700	89×130	0.25	15.6	ERHA551LGC472MFD0M

WV (V _{dc})	Cap (µF)	Case size φD×L(mm)	tan δ	Rated ripple current (Arms/ 85°C,120Hz)	Part No.
550	5,600	89×150	0.25	18.2	ERHA551LGC562MFF0M
	6,800	89×170	0.25	21.1	ERHA551LGC682MFH0M
330	8,200	100×170	0.25	24.8	ERHA551LGC822MGH0M
	10,000	100×200	0.25	29.4	ERHA551LGC103MGL0M
	1,200	63.5×95	0.25	6.70	ERHA601LGC122MD95M
	1,500	63.5×110	0.25	8.00	ERHA601LGC152MDB0M
	1,800	63.5×125	0.25	9.30	ERHA601LGC182MDC5M
	1,800	76.2×95	0.25	9.10	ERHA601LGC182ME95M
600	2,200	63.5×145	0.25	11.0	ERHA601LGC222MDE5M
	2,200	76.2×110	0.25	10.8	ERHA601LGC222MEB0M
	2,700	63.5×170	0.25	13.1	ERHA601LGC272MDH0M
	2,700	76.2×125	0.25	12.6	ERHA601LGC272MEC5M
	3,300	76.2×145	0.25	14.9	ERHA601LGC332MEE5M
	3,900	76.2×170	0.25	17.3	ERHA601LGC392MEH0M
	3,900	89×130	0.25	14.2	ERHA601LGC392MFD0M
	4,700	76.2×190	0.25	20.0	ERHA601LGC472MEK0M
	4,700	89×150	0.25	16.6	ERHA601LGC472MFF0M
	5,600	89×170	0.25	19.1	ERHA601LGC562MFH0M
	1,000	63.5×100	0.25	6.30	ERHA651LGC102MDA0M
	1,200	63.5×110	0.25	7.20	ERHA651LGC122MDB0M
650	1,500	63.5×130	0.25	8.60	ERHA651LGC152MDD0M
	1,800	63.5×150	0.25	10.1	ERHA651LGC182MDF0M
	2,200	63.5×170	0.25	11.7	ERHA651LGC222MDH0M
	2,700	76.2×150	0.25	13.6	ERHA651LGC272MEF0M
	3,300	76.2×170	0.25	15.8	ERHA651LGC332MEH0M
	3,900	89×155	0.25	15.3	ERHA651LGC392MFF5M
	4,700	89×190	0.25	18.4	ERHA651LGC472MFK0M

TABLE CURRENT MULTIPLIERS

Frequency Multipliers

Frequency (Hz)	50	120	300	1k	3k
Coefficient	0.8	1.0	1.2	1.3	1.4

Note: The endurance of capacitors is reduced with internal heating produced by ripple current at the rate of halving the lifetime with every 5 to 10°C rise. When long life performance is required in actual use, the rms ripple current has to be reduced. Also, for the RHA series capacitors, using them at operating voltage less than their rated voltage can extend their lifetime. For details, please contact a representative of Nippon Chemi-Con.