Axial EDLC 2.7V 650F

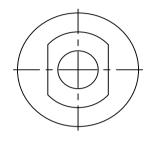


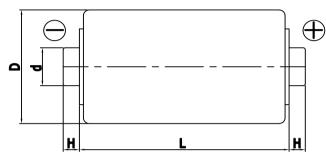
FEATURES

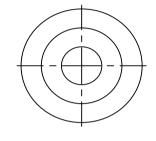
Electric double layer capacitor
High power density with ultra low ESR
Semi-permanent, quick charge and discharge than batteries
Suitable for electric power storage application
RoHS compliant
Radial design with 2-plate terminal type



DIMENSIONS







Dimensions in mm						
D ± 0.2	L ± 0.5	$d \pm 0.05$	H ± 0.1			
Ф60.4	51.5	Ф14.0	3.2			

This drawing is not to be scaled.

SPECIFICATIONS

Part Number	Rated Voltage, V _R	Rated Capacitance	AC ESR 1kHz	DC IR	Maximum Current	Leakage Current	Stored Energy	Dimension D x L	Weight
	(V)	(F)	$(m\Omega)$	$(m\Omega)$	(A)	(mA)	(J)	(mm)	(g)
VEC 2R7 657 HG-W	2.7	650.	0.50	0.70	603.	1.500	2,369.3	60.4 x 51.5	215.0

^{*} Maximum Current: 1 second discharge to ½-V_R

Item	Characteristics	Remarks
Rated Voltage(V _R)	2.7V	
Capacitance Tolerance	0 ~ +20%	
O T		Δcap ≤ 20% of initial value at 25 ℃
Operating Temperature (T _{min} ~ T _{max})	-40 ~ +65℃	ΔESR ≤ 200% of specified value at 25 ℃
(•min •max/		After 1,500 hours application of V_R at T_{max}
Storage Temperature	-40 ~ +70 ℃	
		Δcap ≤ 20% of initial value at 25 °C
Cycle Life	1,000,000 cycles	ΔESR ≤ 200% of specified value at 25 ℃
		Cycles from V_R to $1/2 \cdot V_R$ under constant current at 25°C
	10 years	Δcap ≤ 20% of initial value at 25 ℃
Shelf Life		ΔESR ≤ 200% of specified value at 25 ℃
		Without electrical charge under T _{max}



Tel: +82-31-455-3064 E-mail: hycap@vina.co.kr Web: www.vina.co.kr Design and specifications are subjected to change without notice. version 9.1 on November 23, 2015