iC-HN3

SHORT PULSE 2.8A LASER DRIVER



Rev A1, Page 1/7

FEATURES

- ♦ Pulsed operation with up to 2.8 A
- ♦ Spike-free switching of the laser current
- ♦ Operates as switched, voltage-controlled current sink
- ♦ Up to 30 V laser supply voltage
- ♦ LVDS switching input

APPLICATIONS

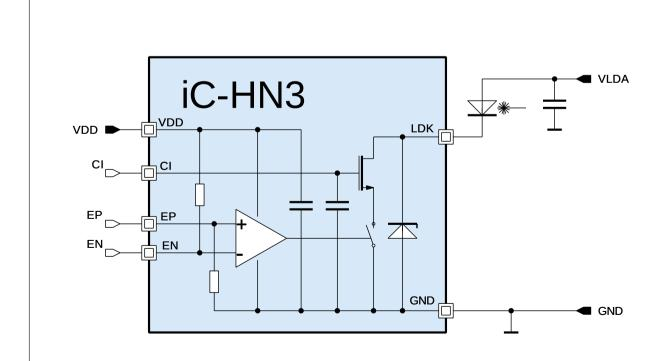
- ♦ TOF Range Finders
- ♦ LIDAR
- ♦ 3D scanning
- ♦ Gesture recognition
- ♦ IR security illumination

PACKAGES



DFN8 3 mm x 3 mm x 0.9 mm RoHS compliant

BLOCK DIAGRAM



Copyright © 2019 iC-Haus http://www.ichaus.com

iC-HN3

SHORT PULSE 2.8A LASER DRIVER



Rev A1, Page 2/7

DESCRIPTION

Laser Switch iC-HN3 enables the spike-free switching of laser diodes with well-defined current pulses.

Pulse width adjustable down to 2 ns.

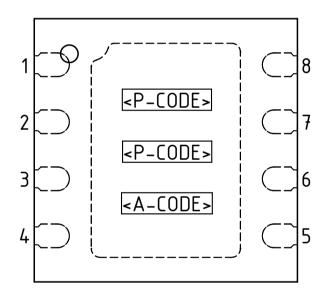
The diode current is determined by the voltage at pin

The switch is controlled via LVDS inputs.

The output channel can be operated up to 2800 mA pulsed current depending on the frequency, duty cycle and heat dissipation.

PACKAGING INFORMATION

PAD LAYOUT



PAD FUNCTIONS

No. Name Function

1 CI Current control voltage

2 VDD Supply voltage

3 EP Positive LVDS switch input4 EN Negative LVDS switch input

5 GND Ground 6 GND Ground

7 LDK Laser diode cathode

8 LDK Laser diode cathode

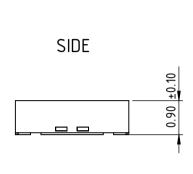


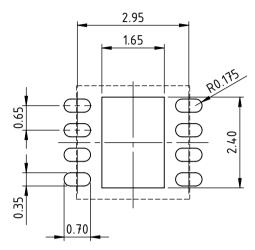
Rev A1, Page 3/7

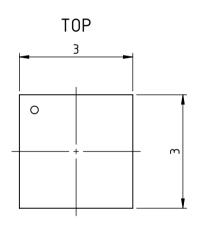
PACKAGE DIMENSIONS

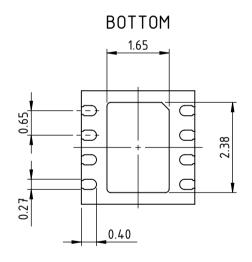
All dimensions given in mm.

RECOMMENDED PCB-FOOTPRINT









All dimensions given in mm. Tolerances of form and position according to JEDEC MO-229.

dra_dfn8-3x3-3_pack_1, 10:1



Rev A1, Page 4/7

ABSOLUTE MAXIMUM RATINGS

Beyond these values damage may occur; device operation is not guaranteed.

Item	Symbol	Parameter	Conditions			Unit
No.				Min.	Max.	
G001	VDD	Voltage at VDD		-0.2	6	V
G002	V(LDK)	Voltage at LDK		-0.2	30.5	V
G003	V()	Voltage at EP, EN, CI		-0.3	6	V
G004	Vd()	ESD Susceptibility at all pins	HBM 100 pF discharged through 1.5 kΩ		2	kV
G005	Tj	Operating Junction Temperature		-40	125	°C
G006	Ts	Storage Temperature Range		-40	150	°C

THERMAL DATA

Item	Symbol	Parameter	Conditions			Unit	
No.				Min.	Тур.	Max.	
T01	Та	Operating ambient temperature range		-40		105	°C



Rev A1, Page 5/7

ELECTRICAL CHARACTERISTICS

Operating Conditions: VDD = 3.0...5.5 V, Tj = -40...105 °C unless otherwise stated

ltem No.	Symbol	Parameter	Conditions	Min.	Тур.	Max.	Unit
	Device			141111	iyp.	Wax.	
001	VDD	Permissible supply voltage		3		5.5	V
002	I(VDD)	Supply current in VDD	static	-		7	mA
003	Vc(LDK)hi	Clamp voltage hi at LDK	I() = 100 mA, t < 100 ms	30.5	35.5	45	V
	(==::,:::	l lamp romage in an earl	I(LDK) = 2 mA	30.5	55.5	43	V
004	Vc()lo	Clamp voltage lo at LDK, VDD	I() = -10 mA	-1.6		-0.2	V
005	Vc()hi	Clamp voltage hi at CI, EP, EN	I() = 1 mA, t < 100 ms	7	8	9	V
006	Vc()lo	Clamp voltage lo at CI, EP, EN	I() = -1 mA	-1.6		-0.3	V
Laser	switch LDK	k, CI				, ,	-
101	I(LDK)	Permissible pulse current in LDK	Min. Pulse-Pause Ratio 1:10			2.8	Α
102	Vs(LDK)	Saturation voltage at LDK	I(LDK) = 2.52 A, V(CI) = V(CI)@I(LDK) = 2.8 A			2	V
103	I0(LDK)	Leakage current in LDK	V(LDK) < 30 V			200	μA
104	tr()	LDK current rise time	lop(LDK) = 2.8 A, I(LDK): 10% → 90% lop			1	ns
105	tf()	LDK current fall time	lop(LDK) = 2.8 A, I(LDK): 90% → 10% lop			1	ns
106	tp()	Propagation delay V(EP) → I(LDK)	Differential LVDS Rise and Fall Time < 0.5 ns		5		ns
107	V(CI)	Permissible voltage at CI		0		5.5	٧
108	Vt(CI)	Threshold voltage at CI	I(LDK) < 20 mA	0.4		1.2	٧
109	V(CI)	Operating voltage at CI	I(LDK) = 2.8 A, V(LDK) > 2.3 V			3	V
110	Rpd(CI)	Pull-down resistor at CI		200	500	1250	kΩ
111	C(CI)	Capacitance at CI			1400		pF
LVDS	Interface El	P, EN				'	
201	Rpd(EP)	Pull-down resistor at EP		80	200	500	kΩ
202	Rpu(EN)	Pull-up resistor at EN		80	200	500	kΩ
203	Vdiff	Differential voltage LVDS	Vdiff = V(EP) - V(EN)	200			mV
204	V()	Input voltage range LVDS		-0.2		VDD + 0.2	V
205	tp()	Pulse width at EP, EN	Differential LVDS Rise and Fall Time < 0.5 ns	2		500	ns
Powe	r On						
301	VON	Power-on voltage VDD	rising voltage			2.9	V
302	VOFF	Power-down voltage VDD	falling voltage	1.2			V
303	Vhys			50		800	mV



Rev A1, Page 6/7

iC-Haus expressly reserves the right to change its products and/or specifications. An Infoletter gives details as to any amendments and additions made to the relevant current specifications on our internet website www.ichaus.com/infoletter and is automatically generated and shall be sent to registered users by email. Copying – even as an excerpt – is only permitted with iC-Haus' approval in writing and precise reference to source.

The data specified is intended solely for the purpose of product description and shall represent the usual quality of the product. In case the specifications contain obvious mistakes e.g. in writing or calculation, iC-Haus reserves the right to correct the specification and no liability arises insofar that the specification was from a third party view obviously not reliable. There shall be no claims based on defects as to quality in cases of insignificant deviations from the specifications or in case of only minor impairment of usability.

No representations or warranties, either expressed or implied, of merchantability, fitness for a particular purpose or of any other nature are made hereunder with respect to information/specification or the products to which information refers and no guarantee with respect to compliance to the intended use is given. In particular, this also applies to the stated possible applications or areas of applications of the product.

iC-Haus products are not designed for and must not be used in connection with any applications where the failure of such products would reasonably be expected to result in significant personal injury or death (Safety-Critical Applications) without iC-Haus' specific written consent. Safety-Critical Applications include, without limitation, life support devices and systems. iC-Haus products are not designed nor intended for use in military or aerospace applications or environments or in automotive applications unless specifically designated for such use by iC-Haus.

iC-Haus conveys no patent, copyright, mask work right or other trade mark right to this product. iC-Haus assumes no liability for any patent and/or other trade mark rights of a third party resulting from processing or handling of the product and/or any other use of the product.

Software and its documentation is provided by iC-Haus GmbH or contributors "AS IS" and is subject to the ZVEI General Conditions for the Supply of Products and Services with iC-Haus amendments and the ZVEI Software clause with iC-Haus amendments (www.ichaus.com/EULA).



Rev A1, Page 7/7

ORDERING INFORMATION

Туре	Package	Order Designation
iC-HN3	8-pin DFN, 3 mm x 3 mm, 0.9 mm thickness RoHS compliant	iC-HN3 DFN8-3x3
	High-speed module for laser diodes	iC-HN3 iCSY HN1M

Please send your purchase orders to our order handling team:

Fax: +49 (0) 61 35 - 92 92 - 692 E-Mail: dispo@ichaus.com

For technical support, information about prices and terms of delivery please contact:

iC-Haus GmbH Tel.: +49 (0) 61 35 -92 92 -0
Am Kuemmerling 18 Fax: +49 (0) 61 35 -92 92 -192
D-55294 Bodenheim Web: http://www.ichaus.com
GERMANY E-Mail: sales@ichaus.com

Appointed local distributors: http://www.ichaus.com/sales_partners